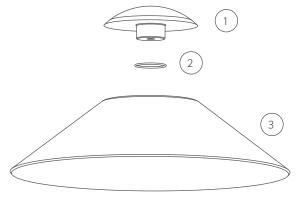
DESIGNER | PATH LIGHT | CA

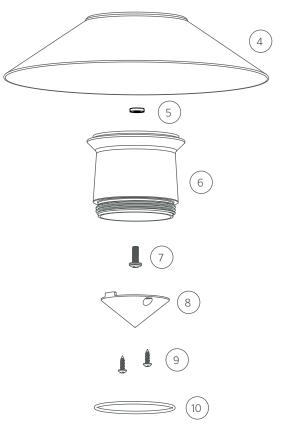
Top Assembly Replacement Parts

ITEM	DESCRIPTION	PART #
1	Сар	2500125500XX*
2	O-Ring for Top	250010280001
3	Тор	+
4	Reflector	755100
5	Washer	250014080000
6	Lens	753400
7	Screw, #8-32 x 7⁄16"	750103
8	Reflector	†
9	Screw, #4 x ¾"	†
8-9	Grande Cone Kit	G-CONE-KIT
10	O-Ring for Lens	250010280032



* XX = Finish code

 † = This part is not serviceable. Contact Customer Support or a local distributor to order a replacement product.




DESIGNER | RISER ASSEMBLY | GRANDE (G)

Replacement Parts

ITEM	DESCRIPTION	PART #
1	Beam Angle Lens, ZDC	See LED Chart
2	Screw	See LED Chart
3	Reflector	See LED Chart
4	LED Board	See LED Chart
5	Socket, 10' (3 m)	752601
6	Riser Assembly	+
7	Long Slot Spike	250015840000

* XX = FInish code

 \dagger = This part is not serviceable. Contact Customer Support or a local distributor to order a replacement product.



1st Gen LED Chart

DESCRIPTION	PART #	
LED Replacement Kits (Board, Color Filters, Reflector, Screws)		
1 LED Up Light Kit (3900K)	1LED-UL-KIT	
3 LED Up Light Kit (3900K)	3LED-UL-KIT	
ZD1LED Up Light Kit (3900K)	ZD-1LED-UL-KIT	
ZD 3 LED Up Light Kit (3900K)	ZD-3LED-UL-KIT	
ZD 3 LED T Up Light Kit (TURTLE)	ZD-3LED-T-KIT	
Color Filter Lenses Only		
1 LED Color Filter, Amber	770100	
1 LED Color Filter, Blue	770101	
1 LED Color Filter, Green	770102	
3 LED Color Filter, Amber	770800	
3 LED Color Filter, Blue	770801	
3 LED Color Filter, Green	770802	
Optics Kits (Color Filters, Reflector, Screws)		
1 LED Optics Kit	1LED-OPTICS-KIT	
3 LED Optics Kit	3LED-OPTICS-KIT	

2nd Gen LED Chart

DESCRIPTION	PART #
LED Replacement Kits (Board, Reflector, Screws	, Beam Angle Lenses)
1 LED Up Light Kit (2700K)	KIT-1LED-RD-W
3 LED Up Light Kit (2700K)	KIT-3LED-RD-W
ZD1LED Up Light Kit (2700K)	KIT-ZD-1LED-RD-W
ZD 3 LED Up Light Kit (2700K)	KIT-ZD-3LED-RD-W
ZDC 3 LED Kit, Medium	ZDC-KIT-M
Reflectors	
1 LED Reflector	770000
3 LED Reflector	770700
ZDC 3 LED Reflector, Medium	250022050000
Screws	
1 LED/3 LED Screw, #4-40 x ¾" (Qty Req: 2)	762400
Beam Angle Lens Chart	

DESCRIPTION	PART #
Round Beam Angle Lenses	
3 LED Flood Lens (35°)	3LED-FL-LENS