### Incandescent Path Lights



Make a statement with the GN, the companion fixture to the DM. The GN has the same elegant styling of the DM, but it's bigger and bolder. With a diameter of 10", this oversized path light is sized right for large scale spaces. This geometrically perfect design is best used in focal color planter beds to bring the nighttime garden to life with its warm symmetrical circular pool of light.


## **GN:** Path Light



#### Perfection in Copper

Milled from solid copper, the GN is engineered to make a long term contribution to any fine project. Compare FX copper path lights with any other, and you will find a dramatic difference in quality of materials, precision of fit and consistency of finish.

Over time, copper produces a lovely patina with a full spectrum of earthtones to complement its natural surroundings.





# **GN:** Path Light

#### **FACTORY INSTALLED OPTIONS:** Order 1 + 2 + 3 + 4

Step	Description	Code
1	FIXTURE	GN
2	LAMP	20 (5,000 Hr Xenon), 20H, 35H (2,000 Hr Xenon)
3	RISER OPTIONS	12R, 18R, 24R, 36R
4	FINISH	CU, NP, WG, FW, AL, BZ, DG, WI, VF, SB, FB

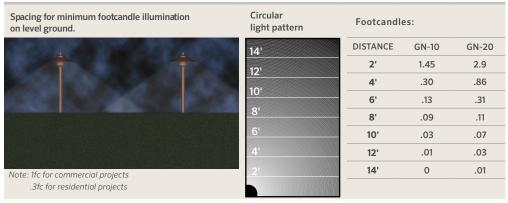
EXAMPLE: GN-15-20-SB = GN - 20W Xenon Lamp - 18" Riser - Sedona Brown Finish

#### FIELD INSTALLED OPTIONS: Order Individually

Mounts						
Long Slot Spike (250015840000) 2.5" x 10" Included >				Ш		
<b>Super Slot Spike</b> (753900) 2" x 10"	7	4	V			
<b>SuperJ-Box</b> (SJ-XX**) 2.5" x 12"		V		- 11		
Post Mount (PM-XX**) 2.5" x 13"	₩	₩	₩			
	Long Slot Spike	Super Slot Spike	Super J-Box XX**	Post Mount XX**		

EXAMPLE: PM-SB = Post Mount - Sedona Brown Finish

#### PHOTOMETRICS:



For conversion to lumens: Multiply footcandles x 10. See FX glossary for a full description of fc and lumens.

### METALS



**CU** = Copper



**NP** = Nickel Plate\*

#### **POWDER COAT**



**WG** = White Gloss



FW = Flat White



**AL** = Almond



**BZ** = Bronze Metallic



**DG** = Desert Granite



**WI** = Weathered Iron



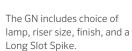
**VF** = Verde Speckle



**SB** = Sedona Brown



**FB** = Flat Black



**Note:** Only the copper portions of the path lights are powder coated. The brass pieces remain natural.

\* May require longer lead time

<sup>\*\*</sup> Denotes finish code

