Incandescent Wall Lights



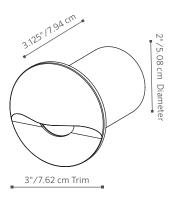
The CG is an unobtrusive specification-grade wall light that provides glare-free illumination. This 12V unit is a perfect choice for high traffic public areas near water such as resort applications. An innovative adjustable lamp mount allows the installer to fine tune beam projection to suit project needs. Solid brass and composite construction make this fixture a lasting value.

CG: Wall Light



Timeless Beauty

We've chosen to use brass and copper in our fixtures for their high strength and corrosion resistance. These materials have stood the test of time, and impart a natural beauty that can't compare to other types of finishes.





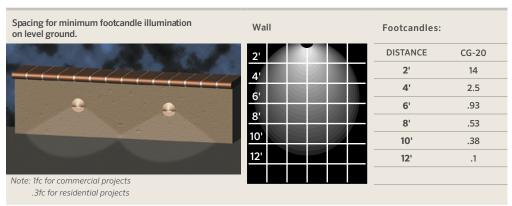
CG: Wall Light

FACTORY INSTALLED OPTIONS: Order 1 + 2 + 3

Step	Description	Code
1	FIXTURE	CG
2	LAMP	20 (42° beam, 2,000 Hr Halogen)
3	FINISH	BS, NP, WG, FW, AL, BZ, DG, WI, VF, SB, FB

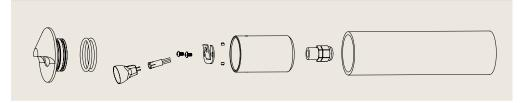
EXAMPLE: CG-20-BS = CG - 20W Halogen - Natural Brass Finish

PHOTOMETRICS:



For conversion to lumens: Multiply footcandles x 10. See FX glossary for a full description of fc and lumens.

DETAIL:



NP = Nickel Plate*

BS = Natural Brass

POWDER COAT

WG = White Gloss

FW = Flat White

AL = Almond

BZ = Bronze Metallic

DG = Desert Granite

WI = Weathered Iron

VF = Verde Speckle

SB = Sedona Brown

The CG includes a 20 watt halogen MR-8 lamp, spread lens, choice of faceplate finish, and mounting sleeve.

FB = Flat Black

^{*} May require longer lead time

