# **FX**Luminaire.

**G4** Eco LED Lamp



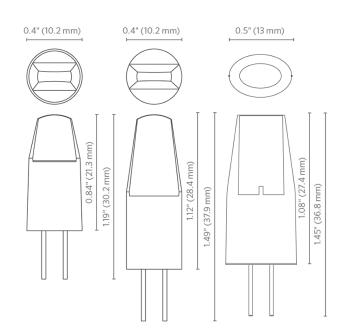
PROJECT	
CATALOG #	
ТҮРЕ	
NOTES	

Specially engineered with a clear silicon capsule design, the economical, energy-efficient G4 LED replacement lamp provides retrofit capabilities for lighting fixtures with a G4 lamp base.

STANDARD

### **Quick Facts**

- Compatible with any Silicone encapsulated brand of low-voltage fixture that accepts a G4 base
- Three intensity and two
  Compatible with Luxor color temperature options
- Low-Voltage Cube (LCM-LV)



# ${\bf G4} \ {\bf Eco} \ {\bf LED} \ {\bf Lamp} \ {\bf specifications}$

	G4E1S	G4E1W	G4E2S	G4E2W	G4E3S	G4E3W
Total Lumens (Im)	90	85	150	145	200	195
Power Consumption (VA)	1.0	1.0	1.3	1.3	1.7	1.7
Efficacy (Lumens per Watt)	100	100	118	118	119	119
Color Temperature (CCT)	3000K	2700K	3000K	2700K	3000K	2700K
Color Rendering Index (CRI)	82	82	82	82	82	82
Halogen Equivalent (W)	10	10	20	20	35	35
Input Voltage (V)	10-15	10-15	10-15	10-15	10-15	10-15
Dimming	Phase, Trailing Edge					
Minimum Rated Life (L70)	33,000 Hrs					

#### About FX Luminaire

As a leading manufacturer of landscape and architectural lighting, FX Luminaire provides innovative products, resources, and support to help customers bring their visions to life. The company offers a range of specification-driven solutions, including fixtures, controls, and accessories, to enhance residential and commercial landscapes.

#### Materials

Silicone

Weight 0.01 lbs (4.5 g)

### **Ambient Operating**

Temperature 0°F to 140°F (-18°C to 60°C)

#### Input Voltage

10 to 15 VAC/VDC, 50/60 Hz. Remote transformer required (specify separately).

#### Sustainability

Innovation meets conservation in the design and manufacturing of our products. Where we can, we use recycled materials while maintaining superior functionality. Our LED products provide high quality light at optimal energy efficiency, lifespan, and durability.

Warranty

3-year limited Listings



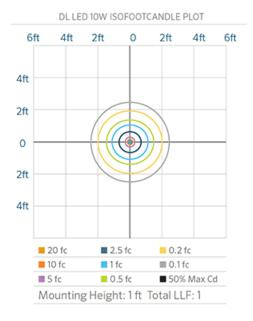


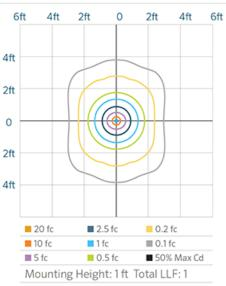
## ${\bf G4} \ {\bf Eco} \ {\bf LED} \ {\bf Lamp} \ {\bf ordering} \ {\bf information}$

Fixture	Color Temp	Finish
G4	W Warm (2700K)	
	<b>S</b> Soft (3000K)	

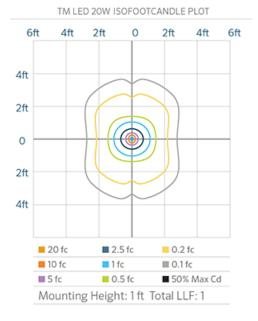
EXAMPLE FIXTURE CONFIGURATION: G4-XX-XXXX-XX

—



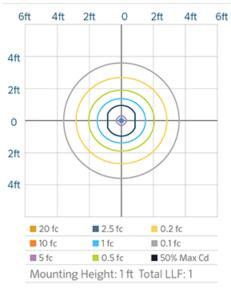


TM LED 10W ISOFOOTCANDLE PLOT 6ft 4ft 6ft 4ft 2ft 0 2ft 4ft 2ft 0 2ft 4ft **2**0 fc **2.5** fc 📕 0.2 fc **I** 10 fc 1 fc ■ 0.1 fc 🖬 50% Max Cd 🔳 5 fc 0.5 fc Mounting Height: 1 ft Total LLF: 1



DL LED 20W ISOFOOTCANDLE PLOT







DM LED 10W ISOFOOTCANDLE PLOT 6ft 4ft 2ft 0 2ft 4ft 6ft

